# TCO08-19 Minichiller

Industrial oil chillers

## **COOLING CAPACITY**

## 900-1100 - 1600-1900 - 2200-2550 W



#### AXIAL FAN

Axial fan, complete with electrical protection and safety grille.

#### HYDRAULIC CIRCUIT

Hydraulic circuit with gear pump without tank, with maximum available pressure 20 bar, 0-25 bar pressure gauge, regulation temperature sensor. Hydraulic safety with safety low- and high-pressure pressure switch.

#### **ELECTRICAL PANEL**

With main breaker, fused motor protection with LED visual fault indicator, voltage presence light.

#### MANAGEMENT AND CONTROL

The TX110 control unit manages the chiller's operation, providing warnings including high/low temperature alarms and a general serious fault alarm, with the display indicating if this refers to the refrigeration or hydraulic circuit. An on-off contact allows the machine to be switched on remotely. Control disconnect switch for switching on the machine.

#### PAINT/COATING

Standard colour: RAL 7035 textured.

#### MAIN ACCESSORIES (ref. page 189)

LTA - Operation at low ambient temperatures

FP - Polyurethane air filter

**RU - Castors** 

TD - Differential fluid temperature management (two sensors)

BGC - Hot gas bypass for +/- 1 K temperature precision

FL - Customer flow switch

- Non-standard paint/coating
- Satin AISI 304 stainless steel framework

## STRUCTURE

In powder-coated steel sheet, RAL 7035 textured finish. Easily removed panels

# COMPRESSOR

Hermetic reciprocating compressor, cooled by the refrigerant, complete with thermal cut-out.

# REFRIGERATION CIRCUIT

Complete with charging port, drier filter, expansion valve, high- and low-pressure safety pressure switch, R134a refrigerant.

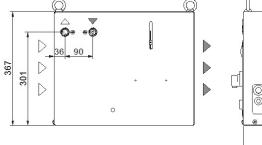
## EVAPORATOR

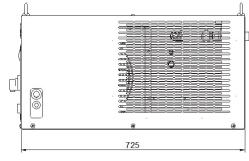
Brazed stainless-steel plate model.

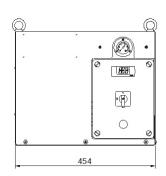
## AIR CONDENSER

Finned high-efficiency copper tube condensing coil, complete with safety grille.

## **Dimensions**











Model		TCO08		TC012		TCO19				
		50Hz	60Hz	50Hz	60Hz	50Hz	60Hz			
Rated Cooling Capacity*	W	900	1100	1600	1900	2200	2550			
Ambient temperature operating limits	°C	+15 - +45								
Settable oil temperature range	°C	+25 - +40								
Fluid type		ISO VG 32								
Temperature precision	К	+/-2								
Refrigerant gas	HFC	R134a								
Power supply										
Supply voltage	V ph Hz	230V (+/-10%) 1ph 50/60Hz								
Secondary supply voltage	V AC	230								
Digital thermostat		TX110								
Compressor										
Compressor type		Reciprocating								
Quantity - Number of circuits	no.	1-1								
Max. power draw	kW	0.5	0.6	0.7	1.1	1.0	1.15			
Max. current draw	А	2.8	3.1	4.1	4.3	6.0	6.5			
Axial Fan										
Fan type		Axial								
Quantity	no.			1						
Air flow rate	m₃/h	10	000	1000		1000				
Max. power draw	W	150	190	150	190	150	190			
Max. current draw	А	0.66	0.85	0.66	0.85	0.66	0.85			
Standard Pump										
Pump type		Gear pump								
Quantity	no.		1	1		1				
Nominal fluid flow rate	l/min	1	10	10		10				
Nominal available head	bar	2	20	20		20				
Max. power draw	kW	0.55		0.55		0.55				
Max. current draw	А	4.0	4.2	4.0	4.2	4.0	4.2			
Storage tank capacity (optional)	l	10								
IN/OUT liquid connections	inch	1/2"								
Net weight (approximate)***	kg	5	59	6	1	63				
Width	mm	725								
Depth	mm	454								
Height	mm	367								
Sound pressure level**	dB(A)	5	56	5	6	56				
IP rating	IP	44								

<sup>\*</sup> Data relating to operation under the following conditions: intake/outlet temperature 40/30°C, ISO VG 32 oil, ambient temperature 32°C. Cooling power refers to the evaporator unit.

Correction factors for calculating the cooling power												
Oil outlet temperature	Fo	°C	20	25	30	35						
		factor	0.82	0.92	1	1.05						
Ambient Temperature	Fa	°C				15	20	25	32	35	40	45
		factor				1.16	1.1	1.05	1	0.97	0.91	0.84
Oil type	Ft	type	ISO VG 10		ISO VG 22		ISO VG 32		ISO VG 46		ISO VG 68	
		factor	1.15		1.1		1		0.9		0.82	

Cooling power = Nominal cooling power x Fo x Fa x Ft



<sup>\*\*</sup> Sound pressure level at 50Hz, measured in a free hemispherical field at a distance of 1 m from the machine and 1.5 metres from the ground, per ISO 3746.

 $<sup>^{\</sup>star\star\star} \ \text{Weight includes pallets and packaging (where provided for), with refrigerant charge, without storage tank and axial fans.}$ 

<sup>\*\*\*\*</sup> The electrical data refer to  $\cos \phi$  = 0.8.