# TCW31-41 Minichiller HP

Industrial water chillers

# **COOLING CAPACITY**

# 3000-3450 - 3900-4450 W



#### AXIAL FAN

Axial fan, complete with electrical thermal protection and safety grille.

#### LIQUID CIRCUIT

Liquid circuit composed entirely of non-ferrous material in contact with the liquid to prevent contamination. Standard liquid circuit with open reservoir and pump, protective flow switch, pressure gauge, regulation sensor. Peripheral electric pump with 4.5 bar available head. Plastic storage tank complete with drain valve and visual level indicator.

#### **ELECTRICAL PANEL**

With main breaker, fused motor protection with LED visual fault indicator, voltage presence light.

# MANAGEMENT AND CONTROL

The TX110 control unit manages the chiller's operation, providing warnings including high/low temperature alarms and a general serious fault alarm, with the display indicating if this refers to the refrigeration or liquid circuit. An on-off contact allows the machine to be switched on remotely. Control disconnect switch for switching on the machine.

#### PAINT/COATING

Standard colour: RAL 7035 textured.

# MAIN ACCESSORIES (ref. page 189)

BA - Mechanical bypass valve protecting the pump

BM - Manual bypass valve protecting the pump

LE - Electrical level indicator

LTA - Operation at low ambient temperatures

FP - Polyurethane air filter

RU - Castors

TD - Differential fluid temperature management (two sensors)

BGC - Hot gas bypass for +/- 1 K temperature precision

- HIGH-pressure pump
- Non-standard paint/coating
- Satin AISI 304 stainless steel framework

# STRUCTURE

In powder-coated steel sheet, RAL 7035 textured finish. Easily removed panel

# COMPRESSOR

Hermetic reciprocating compressor, cooled by the refrigerant, complete with thermal cut-out.

## REFRIGERATION CIRCUIT

Complete with charging port, drier filter, expansion valve, high- and low-pressure safety pressure switch, thermostatic valve. R134a refrigerant.

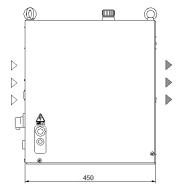
### **EVAPORATOR**

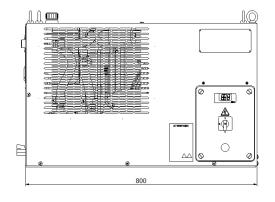
Brazed stainless-steel plate model.

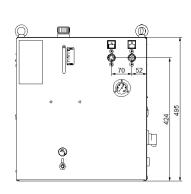
### AIR CONDENSER

Finned high-efficiency copper tube condensing coil, complete with safety grille.

# **Dimensions**











Model		TC	CW31	TCW41					
		50Hz	60Hz	50Hz	60Hz				
Rated Cooling Capacity*	w	3000	3450	3900 4450					
Ambient temperature operating limits	°C	+15 - +45							
Settable fluid temperature range	°C	+8 - +25							
Fluid type		Water							
Temperature precision	К	+/-2							
Refrigerant gas	HFC	R134a							
Power supply									
Supply voltage	V ph Hz		230V (+/-10%	) 1ph 50/60Hz					
Secondary supply voltage	V	230							
Digital thermostat		TX110							
Compressor									
Compressor type		Reciprocating							
Quantity - Number of circuits	no.		1	1					
Max. power draw	kW	1.15	1.5	1.6	1.92				
Max. current draw	A	6.1	8.1	7.2	8.4				
Axial Fan									
Compressor type	Axial								
Quantity	no.		1	1					
Air flow rate	m₃/h	2300	2650	2300	2650				
Max. power draw	W	180	250	180	250				
Max. current draw	A	0.81	1.1	0.81	1.1				
Standard Pump									
Pump type		Peripheral							
Quantity	no.		1	1					
Nominal/max fluid flow rate	l/min	6.	5 - 20	11 - 20					
Nominal available head	bar	3.7	5.1	2.8	4.0				
Available power draw	kW	0.75	0.75	0.75	0.75				
Max. current draw	A	2.8 3.7		2.8	3.7				
High-Pressure Pump (optional)									
Pump type		Peripheral							
Quantity	no.	1		1					
Nominal available head	bar	4.6	7.2	4.9	6.6				
Max. power draw	kW	1.29	1.29	1.29	1.29				
Max. current draw	A	5	6	5	6				
Storage tank capacity	l	10							
IN/OUT liquid connections	mm		1/	/2"					
Net weight (approximate)***	kg		74	75					
Width	mm	800							
Depth	mm	450							
Height	mm								
Sound pressure level**	dB(A)	57	60	57	60				
IP rating	IP	44							

<sup>\*</sup> Data relating to operation under the following conditions: intake/outlet temperature 20/15°C, water without glycol, ambient temperature 32°C. Cooling power refers to the evaporator unit.

Correction factors for calculating the cooling power													
Water outlet temperature	Fw	°C					8	10	15	20	25		
	FW	factor					0.86	0.92	1	1.05	1.12		
Ambient Temperature	Fa	°C					15	20	25	32	35	40	45
	га	factor					1.16	1.1	1.05	1	0.97	0.91	0.84
Percentage glycol by weight	Fa	%	0	10	15	20	25	30	35	40			
	Fg	factor	1	0.99	0.98	0.97	0.96	0.94	0.92	0.89			
Cooling power = Nominal cooling power x Fw x Fa x Fg													



<sup>\*\*</sup> Sound pressure level at 50Hz, measured in a free hemispherical field at a distance of 1 m from the machine and 1.5 metres from the ground, per ISO 3746.

 $<sup>^{\</sup>star\star\star} \ \text{Weight includes pallets and packaging (where provided for), with refrigerant charge, storage tank empty, axial fans.}$ 

<sup>\*\*\*\*</sup> The electrical data refer to  $\cos \phi$  = 0.8.